# SAT JINDA KALYANA COLLEGE, KALANAUR

# ANALYSIS REPORT OF STAKEHOLDERS' FEEDBACK ON CURRICULUM

**SESSION: 2020-2021** 

# STUDENT FEEDBACK REPORT

(2020-2021)

# **Feedback Responses**

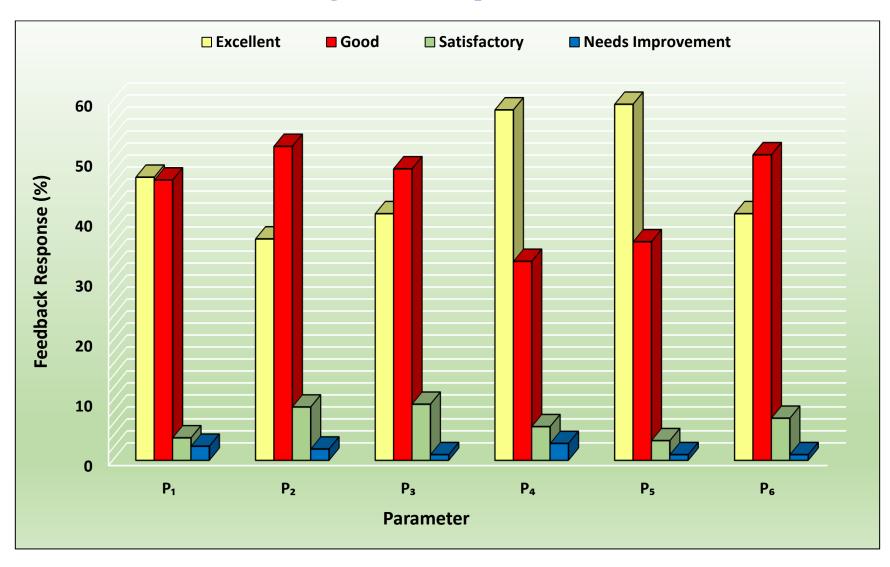
(Total Number of Respondents: 214)

|                |   | Feedback Response in Percentage (Approx.) |       |      |      |  |
|----------------|---|---|-------|------|------|--|
| Parameter      |   | E   | G     | S    | NI   |  |
| P <sub>1</sub> | Practical aspect of the syllabi   | 47.20                                     | 46.73 | 3.74 | 2.34 |  |
| P <sub>2</sub> | Effectiveness of present syllabi in overall personality development           | 36.92                                     | 52.34 | 8.88 | 1.87 |  |
| Рз             | Mode of delivery of syllabi   | 41.12                                     | 48.60 | 9.35 | 0.93 |  |
| P <sub>4</sub> | Individual attention by teachers as per learning level of students            | 58.41                                     | 33.18 | 5.61 | 2.80 |  |
| P <sub>5</sub> | Promptness of teachers in clarification of doubts/problems related to syllabi | 59.35                                     | 36.45 | 3.27 | 0.93 |  |
| P <sub>6</sub> | Completion of syllabi in stipulated time                                      | 41.12                                     | 50.93 | 7.01 | 0.93 |  |

E: Excellent

G: Good

S: Satisfactory



Students rated all the parameters highly. However, the mode of delivery of syllabi may further be enriched by the increased use of ICT facilities.

## **Suggestions by the Respondents**

- The practical aspects of the curriculum should be improved.
- The curriculum should be employment-oriented.

Dr N. K. Dua

# **TEACHER FEEDBACK REPORT**

(2020-2021)

## **Feedback Responses**

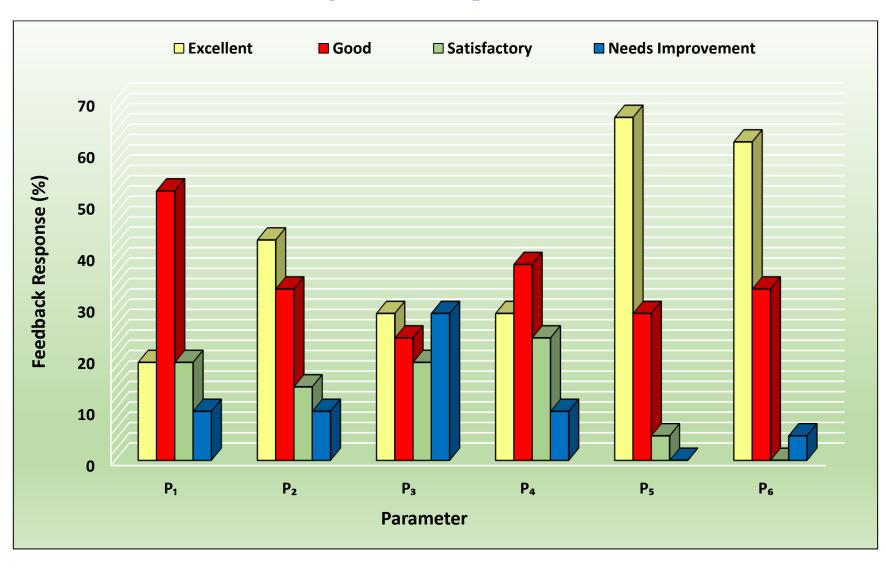
(Number of Respondents: 21)

|                |   | Feedback Response in Percentage (Approx.) |       |       |       |  |
|----------------|---|---|-------|-------|-------|--|
|                | Parameter   | E   | G     | S     | NI    |  |
| P <sub>1</sub> | Adequacy of curriculum in terms of learning level of students               | 19.05                                     | 52.38 | 19.05 | 9.52  |  |
| P <sub>2</sub> | Balance between theory and practical aspect of the syllabi                  | 42.86                                     | 33.33 | 14.29 | 9.52  |  |
| P <sub>3</sub> | Representation of teachers in development of curriculum                     | 28.57                                     | 23.81 | 19.05 | 28.57 |  |
| P <sub>4</sub> | Revision of curriculum as per contemporary needs                            | 28.57                                     | 38.10 | 23.81 | 9.52  |  |
| P <sub>5</sub> | Availability of text and reference books related to syllabi                 | 66.67                                     | 28.57 | 4.76  | 0.00  |  |
| P <sub>6</sub> | Facilities provided by the institution for effective delivery of curriculum | 61.90                                     | 33.33 | 0.00  | 4.76  |  |

E: Excellent

G: Good

S: Satisfactory



The above figure shows that the parameters like the learning level of students and practical aspects of the syllabi and contemporary relevance need more consideration in the development of the curriculum. Further, the representation of teachers in the process of framing the curriculum should be improved. The other parameters were appreciated by the teaching faculty.

### **Suggestions by the Respondents**

More contemporary courses should be included.

Dr N. K. Dua

# **EMPLOYER FEEDBACK REPORT**

(2020-2021)

## **Feedback Responses**

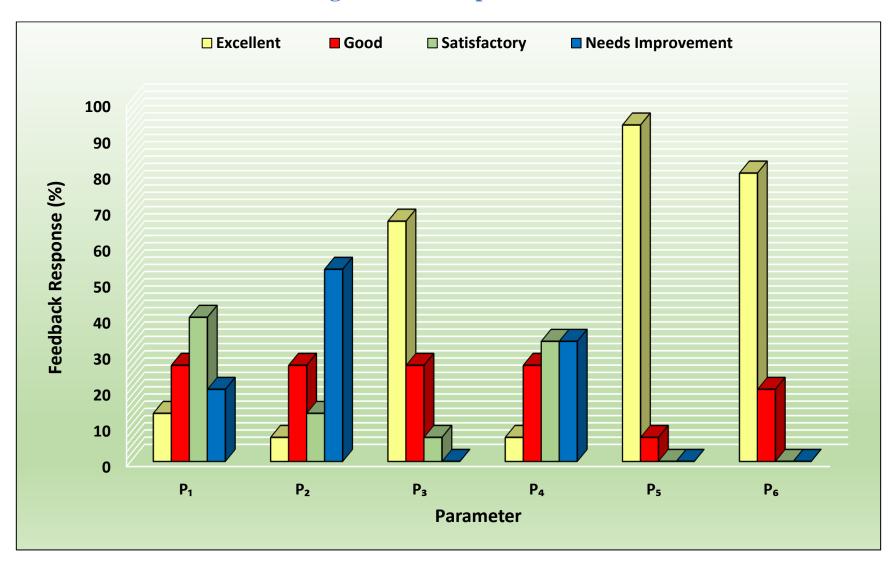
(Number of Respondents: 15)

|                |   | Feedback Response in Percentage (Approx.) |       |       |       |
|----------------|---|---|-------|-------|-------|
|                | Parameter   | E   | G     | S     | NI    |
| P <sub>1</sub> | Relevance of curriculum to the vision and mission of the institution        | 13.33                                     | 26.67 | 40.00 | 20.00 |
| P <sub>2</sub> | Employability aspect of curriculum  | 6.67                                      | 26.67 | 13.33 | 53.33 |
| P <sub>3</sub> | Ability of teachers in effective delivery of curriculum                     | 66.67                                     | 26.67 | 6.67  | 0.00  |
| P <sub>4</sub> | Infrastructure and other facilities for effective teaching-learning process | 6.67                                      | 26.67 | 33.33 | 33.33 |
| P <sub>5</sub> | Regularity in taking classes by teachers                                    | 93.33                                     | 6.67  | 0.00  | 0.00  |
| P <sub>6</sub> | Curriculum enrichment through co-curricular activities                      | 80.00                                     | 20.00 | 0.00  | 0.00  |

E: Excellent

G: Good

**S:** Satisfactory



The above figure shows the scope for improvement in the curriculum's relevance to the institution's vision and mission; employability aspect; infrastructure & other facilities for an effective teaching-learning process. However, the rest of the parameters were highly appreciated by the respondents.

Dr N. K. Dua

# **ALUMNI FEEDBACK REPORT**

(2020-2021)

# **Feedback Responses**

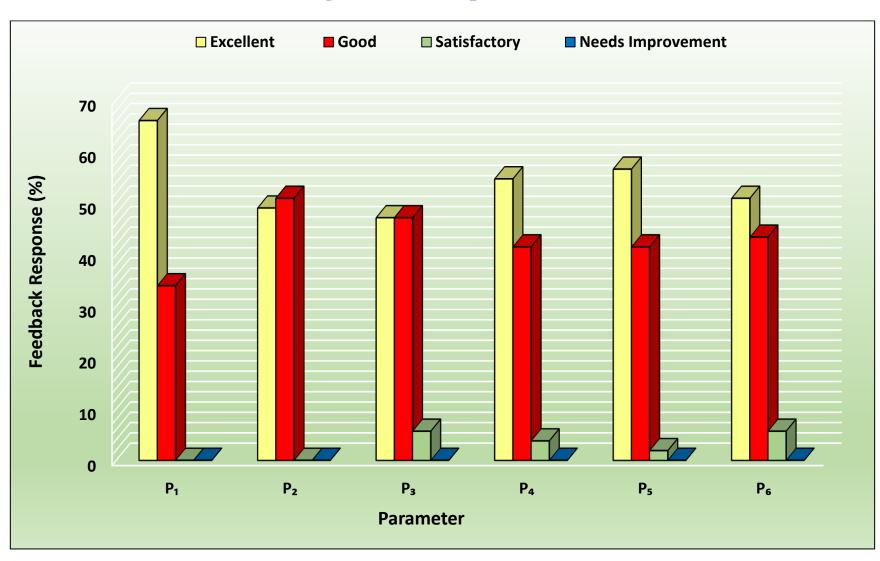
(Number of Respondents:53)

|                |  | Feedback Response in Percentage (Approx.) |       |      |      |
|----------------|--|---|-------|------|------|
| Parameter      |  | E   | G     | S    | NI   |
| P <sub>1</sub> | Relevance of curriculum to the programme outcomes and course outcomes                    | 66.04                                     | 33.96 | 0.00 | 0.00 |
| P <sub>2</sub> | Role of curriculum and its delivery in developing ethical values and concern for society | 49.06                                     | 50.94 | 0.00 | 0.00 |
| P <sub>3</sub> | Relevance of curriculum to the contemporary needs  | 47.17                                     | 47.17 | 5.66 | 0.00 |
| P <sub>4</sub> | Effectiveness of syllabi in developing innovative thinking and sense of entrepreneurship | 54.72                                     | 41.51 | 3.77 | 0.00 |
| P <sub>5</sub> | Employability aspect of curriculum   | 56.60                                     | 41.51 | 1.89 | 0.00 |
| P <sub>6</sub> | Curriculum enrichment through co-<br>curricular activities                               | 50.94                                     | 43.40 | 5.66 | 0.00 |

E: Excellent

G: Good

S: Satisfactory



All the parameters were admired by the respondents.

Dr N. K. Dua